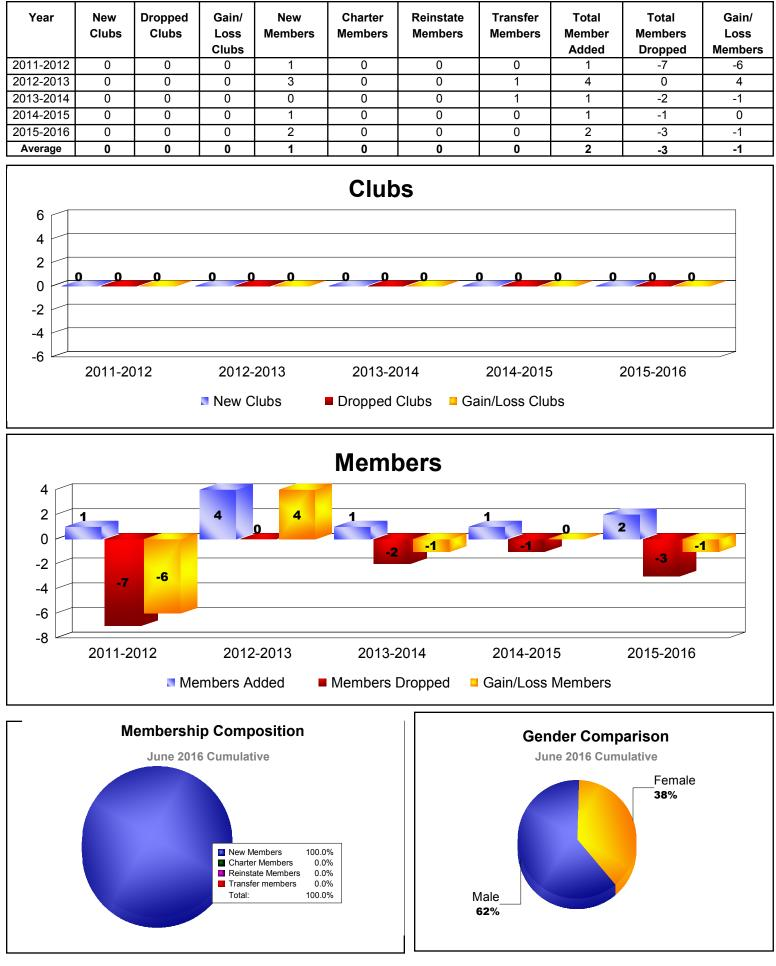
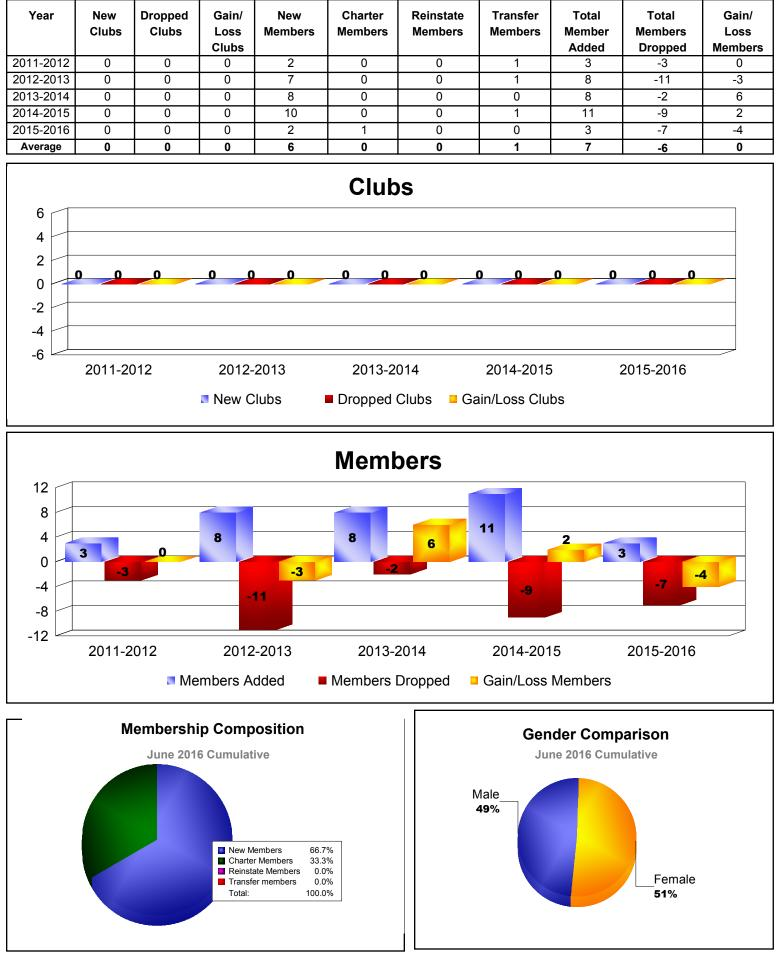
District 63 SAINT BARTHELEMY



District 63 ST. MARTIN



District 63 MARTINIQUE

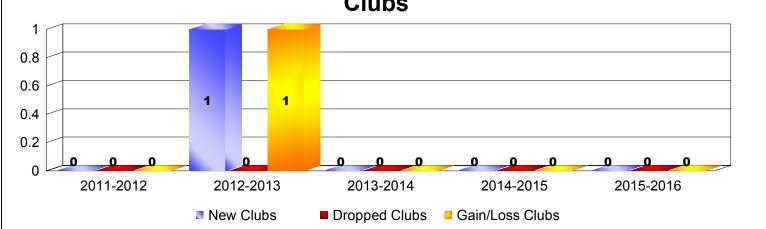
Year 2011-2012 2012-2013 2013-2014	New Clubs	Dropped Clubs 0 0 -1	Gain/ Loss Clubs 0 0 -1	New Members 20 3 10	Charter Members 0 0 0	Reinstate Members 0 0 0	Transfer Members 5 0 1	Total Member Added 25 3 11	Total Members Dropped -25 -12 -29	Gain/ Loss Members 0 -9 -18		
014-2015	0	0	0	25	0	0	1	26	-16	10		
015-2016 Average	0	0 0	0 0	1 12	0 0	1 0	0	2 13	-17 -20	-15 -6		
-0 -0.2 -0.4 -0.6 -0.8 -1	2011-20	0	0 0 2012-		Club -1 -1 2013-2	1	0 0 2014-2015 ain/Loss Clu		00			
30 20 10 0	25	0	3		Memb		26	10	2			
-10 -20 -30	-25			12 -9	-29		-16		-17 -1	5		
	2011-2		2012 embers A	dded ■	2013-2 Members		2014-201 Gain/Loss		2015-2016			
Membership Composition June 2016 Cumulative							Gender Comparison June 2016 Cumulative					
									Female 48%			

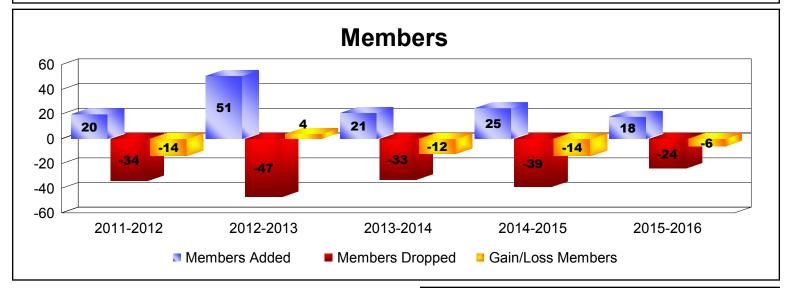
Male____

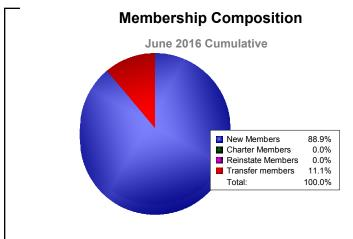
10:45:34AM

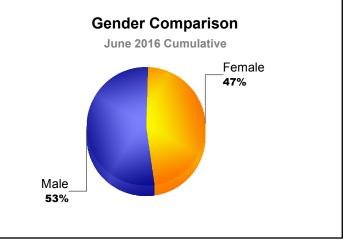
District 63 GUADELOUPE F W I

Year	New Clubs	Dropped Clubs	Gain/ Loss Clubs	New Members	Charter Members	Reinstate Members	Transfer Members	Total Member Added	Total Members Dropped	Gain/ Loss Members	
2011-2012	0	0	0	18	0	1	1	20	-34	-14	
2012-2013	1	0	1	21	28	0	2	51	-47	4	
2013-2014	0	0	0	21	0	0	0	21	-33	-12	
2014-2015	0	0	0	22	0	1	2	25	-39	-14	
2015-2016	0	0	0	16	0	0	2	18	-24	-6	
Average	0	0	0	20	6	0	1	27	-35	-8	
Clubs											









District 63 FRENCH GUIANA

